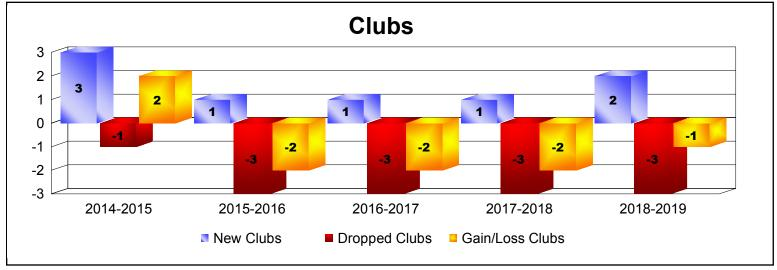
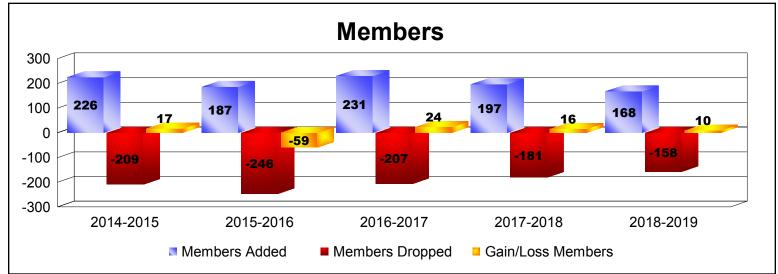
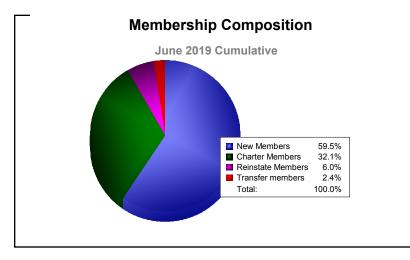
District 19 A

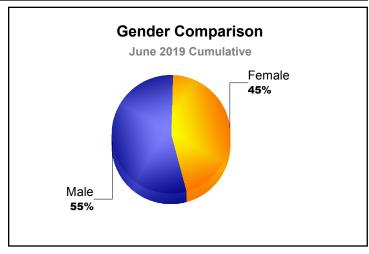
As of June 2019 Cumulative

Year	New Clubs	Dropped Clubs	Gain/ Loss Clubs	New Members	Charter Members	Reinstate Members	Transfer Members	Total Member Added	Total Members Dropped	Gain/ Loss Members
2014-2015	3	-1	2	137	75	5	9	226	-209	17
2015-2016	1	-3	-2	144	30	9	4	187	-246	-59
2016-2017	1	-3	-2	183	31	9	8	231	-207	24
2017-2018	1	-3	-2	163	26	4	4	197	-181	16
2018-2019	2	-3	-1	100	54	10	4	168	-158	10
Average	2	-3	-1	145	43	7	6	202	-200	2









MBR0065 Page 1 of 1 10/3/2019 3:11:20PM